

Agenda

- 1- It's Dark! Now What!
- 2- It's Moving All the Time!
- 3- What's That Pattern?
- 4- What Do I Need?
- 5- Find Me!
- 6- Books, Software and Catalogues
- 7- Next Challenges

It's Dark! Now What?

As It Gets Dark

- Moon, first stars, first planets
- It takes between 1 to 2 hours after sunset before it gets dark.
- Astronomy night begins when the Sun is 18 degrees below the horizon.
- After sunset, planets and bright stars show up within half hour to 1 hour, dimmer stars and bright deep sky objects between 1 hour and 1.5 hours, Milky Way and dimmer deep sky objects after 1.5 hours.

It's Dark! Now What?

Brightest Stars

- Sirius, Arcturus, Procyon, Rigel, Betelgeuse, Aldebaran, Capella, Vega, Altair, Antares, Spica, Regulus, Fomalhaut
- (demo)
- Recognizing Planets
 - Planets do not twinkle like stars.
 - Brightest planets: Venus, Jupiter
 - Other bright planets: Saturn, Mars, Mercury
 - Planets visible with a telescope: Uranus, Neptune, all minor planets

- Evening, Midnight, Late Night
 - Objects rising in the evening will be in the South around midnight and set near sunrise.
 - Objects in East move towards South then West.
 - Evening objects in the West will set soon.
 - Late night objects in the East will rise earlier next month.

- Sky Movement Throughout the Night
 - Objects rising in the Southeast will not stay in sky as long as objects rising the Northeast.
 - Objects rising the in South east will not get very high in the sky.
 - Objects rising due East will be 45 degrees above the horizon in the South because our latitude on Earth is 45 degrees North.
 - Objects in the North go around Polaris counter-clockwise.
 - Objects that are near the northern horizon will reach the zenith 12 hours later.
 - Polaris is about 45 degrees above the northern horizon from our latitude.

- Sky Movement from Day to Day, Month to Month
 - Same time, next day, sky moved right by about 1 degree
 - Next month 2 hours earlier
 - Current evening sky is visible before sunrise the previous season.
 - (demo)

Moon Movement


- Next day same time, about 12 degrees East
- The Moon moves half a degree east (its own diameter) every hour with respect to the background stars.
- Phases:
 - Full: visible all night, South near midnight
 - First quarter: South at sunset, sets near midnight
 - Last quarter: rises near midnight, South at sunrise
 - New: not visible at all
- (demo)

What's That Pattern?

- Bright Star Patterns
 - Using a pattern to find another
 - Major Patters: Orion, Ursa Major, Summer triangle, Scorpius, Sagittarius, square of Pegasus Leo, Cassiopeia, Winter octagonal



Big Dipper (part of Ursa Major)







Sagittarius & Scorpius




Square of Pegasus

Cassiopeia



Winter Octagonal







What's That Pattern?

- Constellation Patterns Lines
 - Imaginary lines linking the bright stars





What's That Pattern?

- Constellation Orientation East, South, West
 - When rising in the East, right side is higher in the sky compared to left side
 - When setting in the West, right side is lower in the sky compared to the left side

Orion from East to West





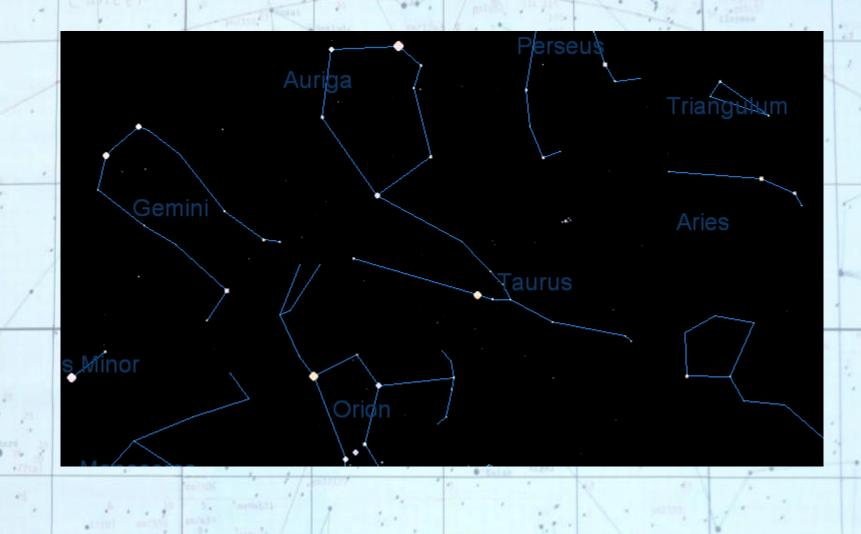


West

What's That Pattern?

- Zodiac Constellations
 - Constellations that the Sun goes through during the year
 - 12 classical constellations but Sun goes through 13, Ophiuchus is the extra one

Gemini, Taurus, Aries



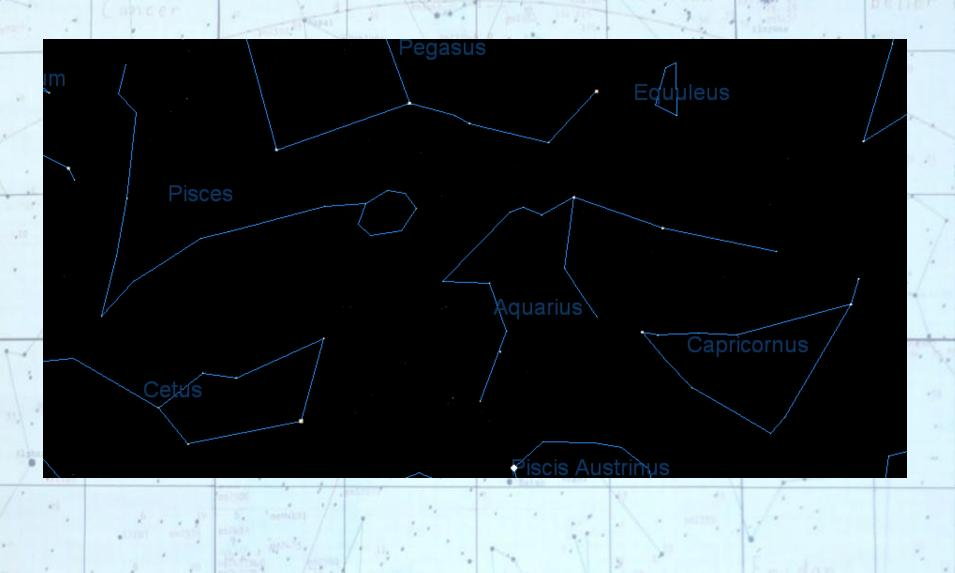
Virgo, Leo, Cancer



Sagittarius, Scorpius, Libra



Pisces, Aquarius, Capricornus



What's That Pattern?

- **Circumpolar Constellations**
 - Northern Constellations: Usra Major, Ursa Minor, Draco, Cepheus, Cassiopeia, Camelopardalis
 - Southern Constellations : Octans, Chameleon, Apus, Mensa, Hydrus, Volans, Pavo, Carina, Triangulum Australe, Dorado, Reticulum, Tucana, Pictor, Crux, Circinus, Centaurus, Ara, Indus, Horologium, Phoenix, Vela, Norma, Musca, Telescopium

Northern Circumpolar Constellations



Southern Circumpolar Constellations




What's That Pattern?

Seasons & Constellations

- Winter: Orion, Taurus, Gemini, Aries, Canis Major, Auriga, Perseus, Eridanus, Lepus, Canis Minor
- Spring: Leo, Cancer, Virgo, Hydra, Canes Venatici, Coma Berenices, Corvus, Crater, Ursa Major
- Summer: Scorpius, Sagittarius, Libra, Bootes, Hercules, Cygnus, Lyra, Aquila, Ophiuchus,
 - Serpens
- Autumn: Capricornus, Aquarius, Pisces,
 Andromeda, Pegasus, Cetus, Piscis Austrinus

Star Finder

Good starter tool to learn the sky and how it moves through time




- Sky Charts
 - Wide variety

- Binoculars
 - To recognise dimmer star patterns
 - To see brightest deep sky objects

- Telescope Types and Features
 - Refractor, Newtonian, Dobsonian, Maksutov,
 Schmidt Cassegrain, Ritchey-Chrétien
 - Goto
 - Tracking

- Finding Tool
 - Finder's Scope
 - Telrad
 - Dot/Star Pointer Finder






- Cameras
 - Video cameras (such as Mallincam)
 - DSLR cameras
 - CCD cameras
- Tablets, Smart Phones, Laptops, Notebooks
 - Portable, lots of software to choose from

Find Me!

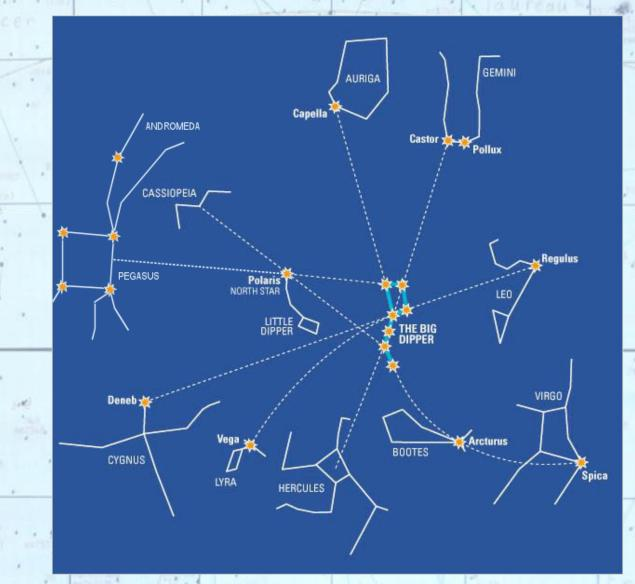
- Star Hopping / Sky Navigation
 - Navigate from star patterns to star patterns until reaching the location of target objects
 - Using sky charts
 - Using a star finder
 - Using of tablets with astronomy software
 - (demo)

• Finding Polaris

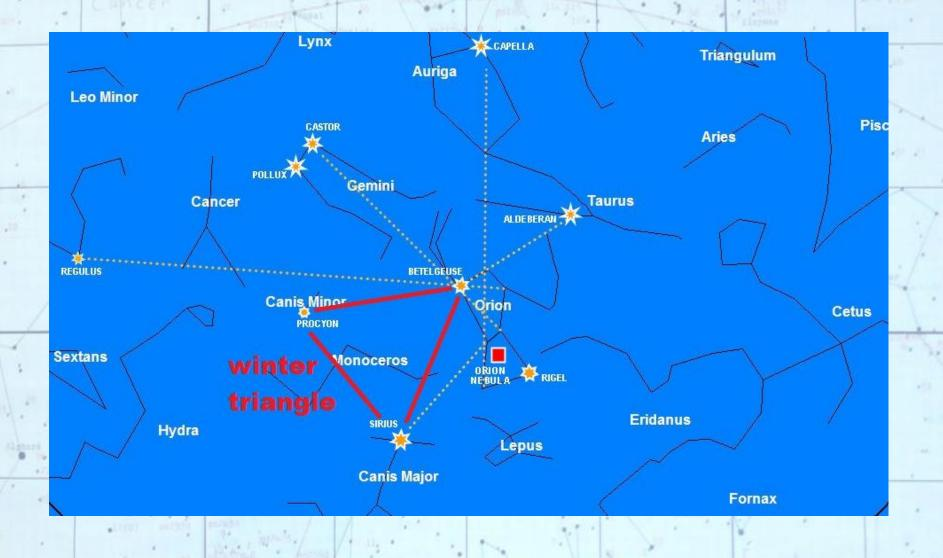
 Use star Dubhe (alpha) and star Merak (beta) of the Big Dipper (Ursa Major), they lineup to Polaris



From the Big Dipper (Ursa Major)



From Orion



- Telescope Star Hopping / Sky Navigation
 - Easier with a Telrad or Star Pointer
 - Harder with a finder scope
 - Navigate from star patterns to star patterns until reaching the location of target objects
 - Tricky with some telescopes
 - Need detailed sky charts
 - Easier to use sky charts with a newtonian telescope, no diagonal prism
 - A diagonal prism will flip the view
 - Using tablets with astronomy software
 - (demo)

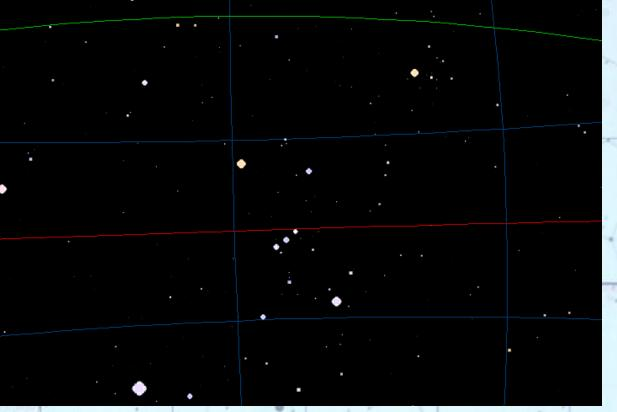
• RA, Dec

- Right Ascension (RA), divides the sky into 24 hours, similar to longitudes on Earth
- Declination (Dec): parallel lines from the North pole to the South pole, from +90 degrees to -90 degrees, similar to latitudes on Earth
- RA and Dec values from stars and deep sky objects changes over time mainly due to precession
- The lowest Dec we can see depends on our latitude. For Ottawa at 45.5 N latitude means that technically we see as far south at Dec -44.5
- Celestial Equator: Declination of 0 degree
- Ecliptic: The path followed by the Sun though out the year

Ecliptic

Celestial Equator

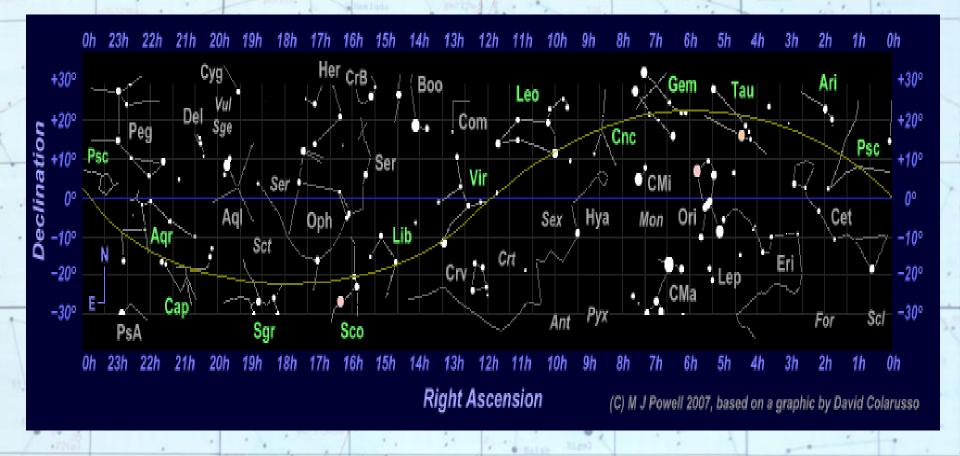
Declination



.

Right Ascension





Ecliptic, Spring at Sunset



Ecliptic, Fall at Sunset



Brightness Magnitude

- Logarithmic scale of brightness, negative means very bright, positive means dimmer
- Sun at -26, Moon between -9 and -13, Venus -4, Jupiter -2.5, Sirius -1.46, other bright stars between -0 and +2, Saturn near 0, Mars between +2 and -2, Uranus +5.7, Neptune +8, Pluto +14
- Dimmest magnitude visible to the unaided eye from the city: +2 to +4 depending on the sky conditions.
- Dimmest magnitude visible to the unaided eye from a very dark site: +7
- Dimmest magnitude visible from an 8 inch telescope without cameras from a dark site: +13
- Dimmest magnitude visible from an 8 inch telescope with video camera such as the Mallincam from a dark site: +20

Books, Software and Catalogues

Books

- Peterson Field Guides, Starts and Planets
- The Audubon Society, Field Guide to the Night Sky
- NightWatch
- Sky Atlas 2000
- Sky Atlas 2000 Companion
- Uranometria (3 volumes)
- Millenium Atlas (3 volumes)
- Burnham Celestial Handbook (3 volumes)
- Sky Catalog 2000
- The Night Sky Observers Guide (2 volumes)

Books, Software and Catalogues

- Software
 - Too many to list
 - Some of the most popular:
 - Sky Safari, Starry Night, Red Shift, The Sky, Voyager, Starmap, SkyView, Astromist, GoSkyWatch, Desktop Universe, Guide 8

Books, Software and Catalogues

- Deep Sky Catalogues
 - Messier
 - 110 objects
 - Caldwell
 - 109 objects
 - NGC
 - 7000+ objects
 - IC
 - 5000+ objects
 - Many other catalogues
 - UGC, PGC, ESO, Barnard, Abell, Hickson, Zwickey,
 - Stock, Mellote, Collinder, Trumpler, Palomar, PK, lots more

Next Challenges

- Finding all the constellations
 - 88 total
 - 67 we completely or partially see form our latitude
 - 21 not visible or almost entirely not visible from our latitude
- Observing all Messier objects
 - 110 objects
 - Contains mostly open clusters, globular clusters, nebulae, galaxies
 - Odd Messier objects: M24, M40, M73
 - Contested Messier objects: M102, M110
 - All visible from our latitude

Next Challenges

- OAOG Challenge
 - List for the Ottawa area (45°N)
 - 600 objects
 - 5 levels
- RASC Observing Lists
 - Deep-Sky Gems
 - Finest NGC Objects

Next Challenges

- Messier Marathon
 - 5 minutes for each objects
 - Last 2 weeks of March
 - Tough Messiers objects during the marathon: M74, M77, M55, M72, M73, M75
 - No M30 for us during the marathon
- Make your own list
 - Globular Cluster Marathon
 - List of Double Stars
 - List of Variable Stars
 - Open Cluster Marathon

Questions

- Web sites:
 - OAOG yahoo groups: <u>https://groups.yahoo.com/neo/groups/OAOG/info</u>
 - RASC:
 - http://www.rasc.ca/
 - CPO (Couch Potato Observatory):
 - http://www.astrocpo.com/
 - Heavens Above:
 - http://www.heavens-above.com
 - Software used for this presentation: — Starry Night Pro Plus version 5.8